



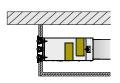
For volume flow limiter VFL: variants prepared with longer spigot



Standard connection spigot, optionally with lip seal and/or flow adjustment damper



Various diffuser faces



Installation into ceiling bulkheads

# Wall diffusers



## **Multifunctional wall diffuser**

Wall diffusers for supply air, extract air, or as a supply and extract air combination with various diffuser faces, for installation in the ceiling bulkhead or wall, e.g. above doors

- Wide range of applications due to different diffusers faces and optional additional functions
- Diffuser face with slot diffusers, type PURELINE
- Nominal lengths 550 1175 mm
- Easy and tool-free assembly of the diffuser face, e.g. after completion of all preliminary work

#### Optional equipment

- Removable optional splitter for improved cross-talk sound attenuation.
- Prepared for room-side mountable volume flow limiter for setting the maximum volume flow rate
- Spigot with damper screen for volume flow rate balancing and/or lip seal
- Mounting bracket for secure wall mounting
- Different looks thanks to colourless anodised or powder-coated slot diffusers and manually adjustable air control blades, optionally in black, white or grey



General information	2	Variants	9
Function	4	Dimensions	12
Specification text	7	Product details	14
Order code	8	Nomenclature	16

## **General information**

#### **Application**

- Wall diffusers as supply or extract air diffuser, or as supply and extract air combination in ventilation systems for comfort areas
- The diffuser face can be fitted with type PURELINE front rails
- Airflow with ceiling effect or directly into the room as turbulent mixed ventilation
- Depending on the setting of the air control blades, the minimum installation height is defined
- High induction causes a rapid reduction of the temperature difference and the airflow velocity
- For constant and variable volume flows
- For supply air to room air temperature differences of -10 to +10 K
- For room heights up to 4 m (lower edge of suspended ceiling)
- Space-saving installation in walls and ceiling bulkheads
- Optionally with mounting brackets for wall mounting (wall thickness 90 to 130 mm)

#### **Special characteristics**

- Uniform air pattern to reduce dirt deposits that occur on the wall due to induced room air
- One-sided supply airflow with ceiling influence, or directly into the room through manually adjustable air control blades
- Large penetration depths or throw distances due to direct airflow into the room
- Airflow with ceiling influence leads to air distribution below the ceiling with a positive effect on airflow velocity and comfort
- Splitters (removable from room side) as cross-talk silencers (optional):
  - To reduce sound transmission to adjacent rooms via the air duct system
- Optionally with flow rate limiter for setting the maximum volume flow rate
- Tool-free fixing for easy and safe installation of the front rail
- Installation of the front rail still possible after completion of all preparatory work
- Comfortable room climate due to rapid reduction of temperature differences and airflow velocities
- High-quality appearance due to extruded aluminium sections with anodised finish or powder coating (according to RAL CLASSIC colour scale)
- The front rail has been optimised for maximum volume flow rate at low sound power levels

#### **Nominal sizes**

Nominal length L<sub>N</sub>:

• 550, 850, 1000, 1175 mm

Casing depth (without spigot)

• 340 mm

Casing height (without mounting bracket)

• 145 mm

Nominal width of air duct (DN): The actual diameter of the spigot depends on the selected variant.

• 100, 125 mm

#### **Variants**

Diffuser face

- -PL35: powder-coated front plate with 1 × 3-slot front rail PURELINE35
- -3PL35: powder-coated front plate with 3 × 1-slot front rail PURELINE35
- -3PL18: powder-coated front plate with 3 × 1-slot front rail PURELINE18
- -2PL50: powder-coated front plate with 2 × 1-slot front rail PURELINE50

#### System

- -S: Supply air
- -E: Extract air
- -SE: Supply and extract air combination

#### Construction

Diffuser face finish

- Type PURELINE front rails anodised, E6-C-0 (natural colour)
- -P1: Type PURELINE front rails powder-coated in RAL-CLASSIC colours
- Front plate powder-coated in RAL 9010
- -P2: Front panel powder-coated in RAL-CLASSIC colours
- Manually adjustable air control blades optionally in black, white or grey

#### **Attachments**

#### Splitter

- Without splitters: Supply air variants with integrated perforated plate for uniform airflow through the diffuser
- -CT: with splitters (removable from the front) to improve cross-talk sound attenuation to reduce sound transmission via the air duct system

#### Volume flow limiter

- Without volume flow limiter:
  - With standard connection spigot optionally available with damper screen for volume flow balancing and/or lip seal to reduce duct leakage
- Prepared for volume flow limiter:
  - With enlarged outer diameter of the spigot for insertion of a volume flow limiter on the room side - e.g. type VFL
  - Damper screen (-D) and lip seal (-LS) not possible with these variants





#### **Construction features**

- Standard spigot suitable for round air ducts according to EN1506 or EN13180
- Manually adjustable air control blades with detent for defined adjustment of the airflow
- Factory preset airflow that can be manually adjusted on site (only airflow with ceiling influence or direct airflow into the room)
- Standard spigot with groove for lip seal (only for version with lip seal)
- Wall diffuser available in nominal lengths 550 1175 mm
- Mounting brackets for wall mounting: Wall thickness 90 130
- Fixing material for front diffusers is enclosed loosely, packed in a drawstring bag

#### Materials and surfaces

- Front plate, plenum box, spigot and cassette for splitter mounting made of galvanised sheet steel
- Front rails made of extruded aluminium profiles
- Air control blades made of ABS plastic, UL 94, V-0, flame retardant
- Lip seal made of Evoprene
- Acoustic lining made of mineral wool
- Front rail anodised E6-C-0 (natural colour) or powder-coated (-P1), colour according to RAL CLASSIC
- Surface front plate powder-coated in RAL 9010 or another RAL CLASSIC colour (-P2)
- Air control blades similar to RAL 9005, jet black
- -W: Air control blades similar to RAL 9010, pure white
- -G: Air control blades similar to RAL 9006, grey Mineral wool
- Mineral wool on surfaces in contact with air laminated with glass fibre fabric, abrasion-resistant up to 20 m/s
- According to EN13501, building material class A1, noncombustible
- RAL quality mark RAL-GZ 388
- Non-hazardous thanks to high biosolubility according to the German Ordinance on Hazardous Substances and Note Q of the European Regulation (EC) No. 1272/2008
- Inert to fungal and bacterial growth

#### Standards and guidelines

- Sound power level of the air-regenerated noise measured according to EN ISO 5135.
- Conforms to VDI 6022
- Transmission loss according to ISO 7235

#### **Maintenance**

- Low maintenance as construction and materials are not subject to wear and tear
- Inspection and cleaning according to VDI 6022





## **Function**

Wall diffusers allow the supply air of ventilation and air conditioning systems to flow into the room, with ceiling influence or directly. The airflow occurs with a high induction of the room air. This quickly reduces the air velocity and the temperature difference between supply air and room air. The result is a mixed ventilation system for comfort areas with good room air circulation and low turbulence in the occupied zone. The wall diffusers are equipped with a removable front plate. The front plate contains front rails type PURELINE, which are supplied with factory-set air control blades. The air control blades can be adjusted manually on site. The different airflow directions allow adaptation to different local conditions at any time. The supply air also as a supply and extract air combination. to room air temperature difference may range from -10 to +10 K.

To increase transmission loss and reduce sound transmission into adjacent rooms, the diffuser can optionally be equipped with splitters in the plenum box. Damper blades (optional) in the spigot enable the volume flow rate to be balanced during commissioning. The damper screen is adjusted via the opening for the diffuser face. Alternatively, the wall diffuser CHM can also be pre-equipped for combination with a volume flow limiter VFL. The volume flow limiter is set according to the local system parameters and can be mounted from the room side via the opening for the diffuser face. For an architecturally uniform design, the CHM type can be used as an extract air diffuser or





## Schematic illustration, CHM-35-\* as supply and extract air combination



- 1 Diffuser face consisting of front plate and front rails
- 2 Adjustable air control blade
- 3 Plenum box


## Optional

- 4 Mounting brackets for wall mounting (wall thickness 90 130 mm)
- 5 Spigot, prepared for the installation of a volume flow limiter
- 6 Flow limiter type VFL (to be ordered separately)
- 7 Standard spigot
- 8 Damper screen
- 9 Lip seal
- 10 Splitters (removable from room side)






## Supply air: Airflow with ceiling effect



1 -HR: Airflow with ceiling influence - distance from lower edge of ceiling to lower edge of front rail  $\leq$  0.5 m 2 Setting of air control blades

## Supply air: direct airflow into the room



- 1 -V: direct airflow into the room distance from lower edge of ceiling to lower edge of front rail  $\leq 0.3$  m
- 2 Setting of air control blades

In supply and extract air combinations the air control elements for supply air and extract air are set as shown above.





## Specification text

This specification text describes the general properties of the product. Texts for variants can be generated with our Easy Product Finder design program.

#### **Specification text**

Wall diffusers as supply or extract air diffusers, or as supply and extract air combination, for the supply and extraction of air in ventilation and air conditioning systems. Consisting of a plenum box with spigot for connection to the on-site duct system and a removable front plate. Extract air variants are also available without spigot or without a connection option to the on-site duct system. The front plate serves as a carrier for the front rails, which are integrated into the front plate. Air is directed into the room via manually adjustable air control blades which are integrated into the front rails. The airflow with ceiling influence or direct air flow into the room can be preset at the factory. Optionally, splitters are available for improved cross-talk sound attenuation (can be removed from the room side). In addition, the wall diffusers can also be optionally extended with a finely adjustable volume flow limiter in round design.

#### Material

- Plenum box and spigot made of galvanised sheet steel
- Cassette for holding splitters made of galvanised sheet steel (can be removed from the room side)
- Splitter frames made of galvanised sheet steel
- Front plate made of galvanised sheet steel
- Mounting brackets made of galvanised sheet steel
- Front rails made of extruded aluminium profiles
- Air control blades made of plastic ABS, UL94, V-0
- Splitters' sound insulation material made of mineral wool, laminated with glass fibre fabric on surfaces in contact with air

#### **Surfaces**

- Front plate powder-coated, RAL CLASSIC colours
- Front rail anodised (E6 C-0), natural colour
- Front rail powder-coated, RAL CLASSIC colours
- Air control blades black, similar to RAL 9005
- Air control blades white, similar to RAL 9010
- Air control blades grey, similar to RAL 9006

#### Nominal size Length [mm]

550, 850, 1000, 1175

Plenum box depth [mm] (without spigot)

Nominal width (DN) Spigot [mm] 100, 125

## Technical data / design data

Design-specific

#### Standards and guidelines

- Conforms to VDI 6022
- Sound power level in air-regenerated noise measured according to EN ISO 5135
- Transmission loss according to ISO 7235
- Mineral wool according to EN13501 of building material class A1, non-combustible, with RAL quality mark RAL-GZ 388
- Mineral wool according to the German Ordinance on Hazardous Substances and Note Q of the European Regulation (EC) No. 1272/2008

#### **Variants**

- · Various front plates with integrated front rails
- Optionally with or without splitters
- Optionally with standard spigot or prepared for room-side installation of a volume flow limiter
- Variants with standard spigot optionally with lip seal and/or damper screen
- Optionally with mounting brackets for wall mounting (wall thickness 90 to 130 mm)

#### Accessories

Volume flow limiter for insertion, e.g. type VFL

#### Equivalence criteria

- Uniform air pattern to reduce dirt deposits on the wall
- Air distribution with ceiling influence or directly into the room via manually adjustable air control blades
- Splitters can be removed tool-free due to interlocking connection
- Glass fibre fabric abrasion-resistant up to 20 m/s
- Mineral wool harmless to health due to high biosolubility
- Mineral wool with glass fibre fabric, inert to fungal and bacterial growth
- Prepared for volume flow limiter that can be mounted from the room side
- Volume flow limiter aerodynamically tested and factory set to reference volume flow rate
- Limiter adjustable via volume flow rate scale (values in l/s, m³/h and cfm)
- Front plate can be mounted tool-free after completion of the installation work

#### Make of the tender

TROX

#### Type

CHM





## Order code



#### 1 Type

**CHM** Wall diffuser

#### 2 Diffuser face

PL35 Front plate with one PURELINE35 front rail, 3 slots 3PL35 Front plate with 3 front rails PURELINE35, 1 slot 3PL18 Front plate with 3 front rails PURELINE18, 1 slot 2PL50 Front plate with 2 front rails PURELINE50, 1 slot

#### 3 System

S Supply air

**E** Extract air

**SE** Supply and extract air combination

#### 4 Nominal length [mm]

550, 850, 1000, 1175

#### 5 Plenum box depth [mm] (without spigot)

345

#### 6 Nominal width (DN) Spigot [mm]

100, 125

#### 7 Number of spigots

0, 1, 2

#### 8 Volume flow rate balancing

No entry: without volume flow balancing

**D** with damper screen

**VFLS** prepared for volume flow limiter in the supply air **VFLE** prepared for volume flow limiter in the extract air

**VFLSE** prepared for volume flow limiters in the supply and extract air

## 9 Lip seal

No entry: without lip seal

LS with lip seal (not with VFLS, VFLE, VFLSE)

#### 10 Splitters

No entry: without splitters

**CT** with splitters

#### 11 Airflow settings

**HR** Airflow with ceiling effect **V** direct airflow into the room

#### 12 Fixing

No entry: without mounting bracket for wall mounting

F with mounting brackets for wall mounting

#### 13 Surface front rail

No entry: anodised, E6-C-0 (no colour)

P1 powder-coated, specify RAL CLASSIC colour

#### 14 Surface front plate

No entry: powder-coated RAL 9010 (pure white)

P2 powder-coated, specify RAL CLASSIC colour

## 15 Colour of air control blades

No entry: similar to RAL 9005 (jet black) W similar to RAL 9010 (pure white) G similar to RAL 9006 (white aluminium)

#### Order example: CHM-PL35-SE/1000×345-100/1/VFLS/CT/HR/F/P1-RAL9016/P2-RAL9016/W

Туре	CHM
Diffuser face	Front plate with front rail PURELINE35 3-slots
System	Supply and extract air combination
Nominal length [mm]	1000
Plenum box depth [mm]	345
Nominal width (DN) Spigot [mm]	100
Number of spigots	1 (extract air without spigot)
Damper screen for volume flow rate balancing	prepared for volume flow limiter in supply air
Lip seal	without lip seal
Splitters	with splitters
Airflow settings	Airflow with ceiling effect
Fixing	with mounting brackets for wall mounting
Surface front rail	powder-coated, RAL 9016 (traffic white)
Surface front plate	powder-coated, RAL 9016 (traffic white)
Colour of air control blades	similar to RAL 9010 (pure white)





## **Variants**





Standard connection spigot, optionally with lip seal and/or flow adjustment damper

Variants prepared for volume flow limiter VFL with longer spigot

## **Application**

Available spigots:

- Standard spigot
- Prepared for the installation of a volume flow limiter

#### Standard spigot

- With or without damper screen for flow rate balancing
- With or without lip seal (groove in the spigot only for variant with lip seal)
- Suitable for circular air ducts according to EN 1506 or EN 13180

Prepared for the installation of a volume flow limiter

- Extra deep spigot with larger outer diameter: for inserting a volume flow limiter (e.g. type VFL)
- A sleeve or connector is required for connection to the on-site air duct network
- The volume flow limiter can be inserted up to approx. 10 cm into the spigot









Standard connection spigot, optionally with lip seal and/or flow adjustment damper

Without connection spigot: Extract air diffuser, if the extract air is extracted centrally, e.g. via a bulkead. This variant cannot be connected directly to the on-site air duct system.





Supply and extract air combination with 2 spigots for connection to the on-site supply air and extract air duct system

Supply and extract air combination with one spigot for connection to the on-site supply air duct system The extract air is extracted centrally, e.g. via a bulkhead

## **Application**

Number of spigots

Number of spigots	0	1	2
Extract air			
Supply air		-	
Supply and extract air combination			•





#### CHM-3PL35



#### CHM-PL35




Front plate and front rail in RAL 9010 and air control blades in black

Front plate and front rail in RAL 9010 and air control blades in black

#### CHM-2PL50



#### CHM-3PL18



Front plate and front rail in RAL 9010 and air control blades in black

Front plate and front rail in RAL 9010 and air control blades in black

#### **Application**

Diffuser faces

4 different front diffusers are available from the factory. In addition, project-specific solutions can also be technically implemented.

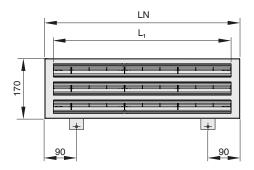
- -PL35: powder-coated front plate with 1 × 3-slot front rail PURELINE35
- -3PL35: powder-coated front plate with 3 × 1-slot front rail PURELINE35
- -3PL18: powder-coated front plate with 3 × 1-slot front rail PURELINE18
- -2PL50: powder-coated front plate with 2 × 1-slot front rail PURELINE50

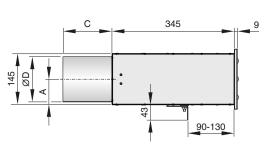


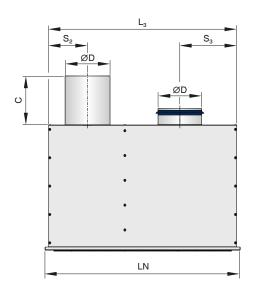


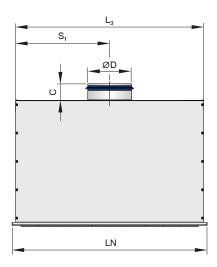
# **Dimensions**

## CHM

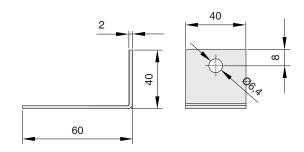








## Wall fixing







# Product data sheet

 $\mathsf{CHM}$ 

## СНМ

L <sub>N</sub>	L <sub>1</sub>	L <sub>3</sub>	S <sub>1</sub>	S <sub>2</sub>	S <sub>3</sub>
550	500	530	265	110	160
850	800	830	415	185	235
1000	950	980	490	235	260
1175	1125	1155	578	272	310

**CHM: Spigot** 

DNI	without VFL		prepared for VFL	
DN	ØD	С	ØD	С
100	98	50	102	240
125	123	48	127	260

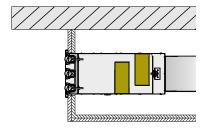




## **Product details**

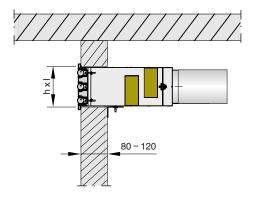
#### Installation and commissioning

- Preferably for rooms with a clear height up to 4.0 m
- Installation in walls and ceiling bulkheads
- Horizontal duct connection
- If necessary, carry out volume flow rate balancing on damper screen
- If necessary, set the maximum volume flow on volume flow limiter
- · Suitable fastening material must be provided by the qualified personnel according to the structural conditions




Installation into ceiling bulkheads

#### Installation opening in a lightweight partition wall



I = L3 + 5h = 150



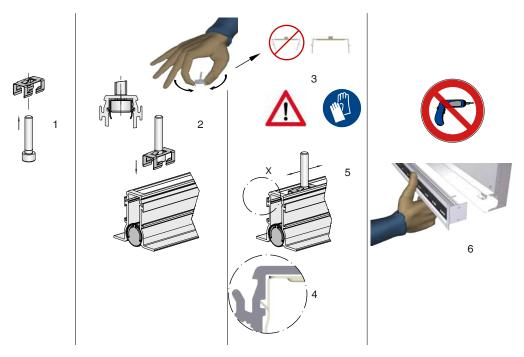
For the lowest possible sound power level:

- Recommended insertion depth of volume flow limiter type VFL in prepared variants: 100 mm
- · Variants prepared for the installation of a volume flow limiter must be connected to the on-site air duct system with a connector or a sleeve





#### Installation of front rail



- 1 Mount loosely supplied fixing material as shown.
- 2 Insert into front rail.
- 3 Caution, do not squeeze the clamp too tightly!
- 4 Ensure correct fit!
- 5 Position in the longitudinal direction.
- 6 Insert the front rail together with the screws into the fixing holes on the plenum box.

#### Note:

Using an Allen key (SW4) simplifies the fixing procedure.





## **Nomenclature**

C [mm]

Length of the spigot

ØD [mm]

Outer diameter of the spigot

[mm]

Length of installation opening

h [mm]

Height of installation opening

L<sub>1</sub> [mm]

Length of front rail

 $L_3$  [mm]

Length of plenum box

Längenangaben [mm]

The unit of measurement millimetres [mm] applies to all length specifications without a unit of measurement shown

 $L_{N}$  [mm]

Nominal length

 $L_{WA}$  [dB(A)]

Sound power level of air-regenerated noise A-weighted

**DN** [mm]

Nominal width air duct

m [kg]

Weight

**q**<sub>v</sub> [m³/h]; [l/s] Volume flow rate

 $S_1$ ,  $S_2$ ,  $S_3$  [mm]

Spigot distance

A [mm]

Distance from lower edge of plenum box to centre of spigot

