
Laminar Flow Panel Type LFP



Primarily used for supply air applications but can be used for extract when matching diffusers are required. Top entry primary air connection.

The Laminar Flow Panel Type LFP has been developed for specialist applications where the mixing of supply air with room air must be avoided.

- Recommended supply air temperature difference -5 to -10°K
- The diffuser provides a stable, low turbulence vertical discharge into the occupied zone
- This makes the TROX Type LFP ideal for clean rooms, laboratories, operating theatres, broadcasting studios and computer rooms.

Optional equipment and accessories


All visible surfaces finished in polyester powder coat to RAL 9010 20% gloss as standard. Other paint finishes are available on request.



Laminar Flow Panel General information

Туре		Page
LFP	General information	1.1 - 2
	Basic information & nomenclature	1.1 - 3
	Quick sizing	1.1 - 4
	Order code	1.1 - 6
	Dimensions	1.1 - 7
	Specification text	1.1 - 8

Installation example



Description



LFP

Application

- The Laminar Flow Panel type LFP has been developed for specialist applications where the mixing of supply air with room air must be avoided. The diffuser provides a stable, low turbulence vertical discharge into the occupied zone.
- This makes the TROX type LFP ideal for clean rooms, laboratories, operating theatres, broadcasting studios and computer rooms.

Variants

- LFP...-F Optional 30mm wide extruded aluminium mitred boarder available on LFP types 1, 2 & 3 only. Where specified, please add 60 mm to the O/A sizes stated above.
- LFP-1 Flush fixed face plate, no outward return flange on face.
- LFP-2 Removable lay in dropped face plate, no outward return flange on face.
- LFP-3 Removable screw fix dropped face plate, no outward return flange on face.
- LFP-4 Secret fix flush face plate, double border including outward return flange. Access to secret fix fasteners via enlarged hole within face plate.

Construction

- 1 Flush fixed face plate. No outward return flange on face
- 2 Removeable lay in dropped face plate No outward return flange on face
- 3 Removeable screwfix dropped face plate No outward return flange on face
- 4 Secret fix flush face plate. Double border including outward return flange Access to secret fasteners through enlarged holes in high perforated face plate

Nominal sizes

- 600 x 600, 1200 x 600 mm

Materials and surfaces

- TROX type LFP comprises of a pre-galvanised steel facia panel, perforated to provide approximately 28% free area.
- An optional extruded aluminium profile ('F') can be specified to frame the LFP unit for integration within suspended ceiling systems.
- Integral pre-galvanised plenum box is fixed to the rear of the diffuser, installed with a top entry air connection.
- All visible surfaces finished in polyester powder coat to RAL 9010 20% gloss as standard.
 Other paint finishes are available on request.

LFP

Laminar Flow Panel Basic information and nomenclature

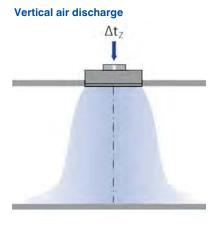
Function

Functional description

The Laminar Flow Panel type LFP has been developed for specialist applications where the mixing of supply air with room air must be avoided. The diffuser provides a stable, low turbulence vertical discharge into the occupied zone.

This makes the TROX type LFP ideal for clean rooms, labratories, operating theatres, broadcasting studios and computer rooms.

Air patterns



Principal dimensions

L₁ [mm] Overall length of diffuser

W₁ [mm] Overall width of diffuser

H_2 [mm]

Distance (height) of a ceiling diffuser with plenum box, from the lower edge of the suspended ceiling to the upper edge of the plenum box

Nomenclature

L_{WNC} [dB(A)] NC rating of sound power level

V [**I/s**] Volume flow rate

Δt_z [K] Supply air temperature difference C [mm] Length of the spigot

ØD [mm] Outside diameter of the spigot

m [kg] Weight

H₁ [mm] Vertical distance below diffuser face

Δp_t [Pa] Total differential pressure

 Δt_{H1} [K] Difference between core and room temperature at distance H₁

10/2020 - UK/en **ТКО** тесник

Laminar Flow Panel Quick sizing

Quick sizing

600x600 Pressure drop and noise level

V Nominal size		LFI	P-Z	LFI	P-A			
Nominal Size	nai size				Δp _t	L _{WNC}	Δp _t	L _{WNC}
	l/s	m³/h	Ра	NC	Ра	NC		
	62	223	6	<20	5	<20		
	75	270	9	<20	8	<20		
600x600	87	313	12	25	12	25		
	100	360	15	32	15	32		
	112	403	19	37	21	37		

Air velocities

Nominal size	ý	/	H ₁		Δt _z [°K]			
Nominal Size				0	-2	-5	-8	-10
	l/s	m³/h	m			V _{H1} [m/s]		
			0.5	0.15	0.20	0.30	0.35	0.45
	62	223	1.0	0.15	0.20	0.25	0.35	0.40
			1.5	0.08	0.10	0.13	0.18	0.23
		5 270	0.5	0.20	0.25	0.30	0.38	0.48
	75		1.0	0.20	0.25	0.30	0.38	0.45
			1.5	0.08	0.10	0.13	0.18	0.23
			0.5	0.25	0.28	0.32	0.40	0.48
600x600	87	313	1.0	0.22	0.28	0.32	0.40	0.45
			1.5	0.08	0.10	0.13	0.18	0.23
			0.5	0.25	0.30	0.35	0.40	0.48
	100	360	1.0	0.25	0.30	0.35	0.40	0.48
			1.5	0.08	0.10	0.15	0.20	0.28
			0.5	0.30	0.35	0.40	0.50	0.50
	112	403	1.0	0.30	0.33	0.40	0.50	0.50
			1.5	0.15	0.15	0.20	0.35	0.35

Temperature difference

Nominal size	v	,	H1			Δt _z [°K]		
Nominal Size				0	-2	-5	-8	-10
	l/s	m³/h	m			Δt _{H1} [°K]		
			0.5	-	1.0	2.0	4.0	5.1
	62	223	1.0	-	0.7	2.0	2.4	3.1
			1.5	-	0.5	1.4	2.0	2.5
			0.5	-	1.0	2.3	3.8	4.5
	75	270	1.0	-	0.7	2.0	2.4	3.7
			1.5	-	0.6	1.6	2.0	2.6
			0.5	-	1.0	2.6	4.5	5.0
600x600	87	313		-	0.7	2.6	2.9	4.0
			1.5	-	0.6	1.2	1.7	2.6
			0.5	-	1.0	2.6	4.2	4.9
	100	360	1.0	-	0.7	2.5	2.6	3.8
			1.5	-	0.5	1.2	1.5	2.5
			0.5	-	1.0	2.6	4.2	5.0
	112	403	1.0	-	0.6	2.5	2.6	4.9
			1.5	-	0.4	1.4	1.7	2.6

Quick sizing 1200x600

Pressure drop and noise level

Nominal size		Ň	7	LFI	P-Z	LFP-A		
	Nominal Size			Δp _t	L _{WNC}	Δp _t	L _{WNC}	
	l/s	m³/h	Ра	NC	Ра	NC		
		125	450	6	<20	5	<20	
		150	540	9	<20	8	<20	
	1200x600	175	630	12	25	12	25	
		200	720	15	32	15	32	
		225	810	19	37	21	37	

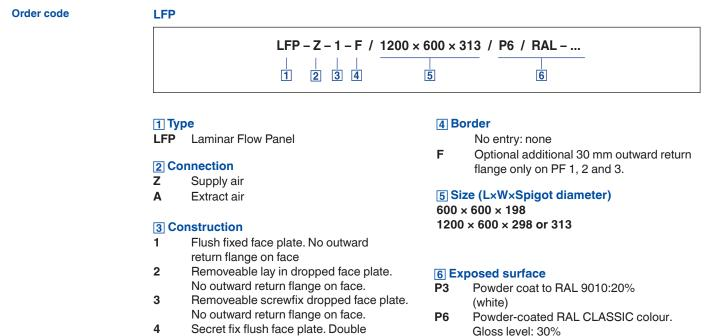
Air velocities

Neminal size	v	/	H ₁	H ₁		Δt _z [°K]			
Nominal size				0	-2	-5	-8	-10	
	l/s	m³/h	m		V _{H1} [m/s]				
			0.5	0.15	0.20	0.30	0.35	0.45	
	125	450	1.0	0.15	0.20	0.25	0.35	0.40	
			1.5	0.08	0.10	0.13	0.18	0.23	
			0.5	0.20	0.25	0.30	0.38	0.48	
	150	540	1.0	0.20	0.25	0.30	0.38	0.45	
			1.5	0.08	0.10	0.13	0.18	0.23	
			0.5	0.25	0.28	0.32	0.40	0.48	
1200x600	175	630	1.0	0.22	0.28	0.32	0.40	0.45	
			1.5	0.08	0.10	0.13	0.18	0.23	
			0.5	0.25	0.30	0.35	0.40	0.48	
	200	720	1.0	0.25	0.30	0.35	0.40	0.48	
		1.5	0.08	0.10	0.15	0.20	0.28		
			0.5	0.30	0.35	0.40	0.50	0.50	
	225	810	1.0	0.30	0.33	0.40	0.50	0.50	
			1.5	0.15	0.15	0.20	0.35	0.35	

Temperature difference

Nominal size	Ý		H ₁	Δt _z [°K]					
Nominal Size				0	-2	-5	-8	-10	
	l/s	m³/h	m		Δt _{H1} [°K]				
			0.5	-	1.0	2.0	4.0	5.1	
	125	450	1.0	-	0.7	2.0	2.4	3.1	
			1.5	-	0.5	1.4	2.0	2.5	
			0.5	-	1.0	2.3	3.8	4.5	
	150	540	1.0	-	0.7	2.0	2.4	3.7	
			1.5	-	0.6	1.6	2.0	2.6	
			0.5	-	1.0	2.6	4.5	5.0	
1200x600	175	630	1.0	-	0.7	2.6	2.9	4.0	
			1.5	-	0.6	1.2	1.7	2.6	
			0.5	-	1.0	2.6	4.2	4.9	
	200	720	1.0	-	0.7	2.5	2.6	3.8	
			1.5	-	0.5	1.2	1.5	2.5	
			0.5	-	1.0	2.6	4.2	5.0	
	225	810	1.0	-	0.6	2.5	2.6	4.9	
			1.5	-	0.4	1.4	1.7	2.6	

Laminar Flow Panel Order code



Secret fix flush face plate. Double border including outward return flange. Access to secret fasteners through enlarged holes in high perforated face plate.

Order example

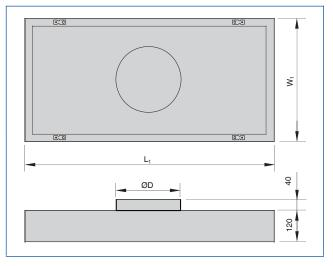
LFP-Z-1 / 600 × 600 × 198 / P3

Connection	Supply air
Construction	Flush fixed face plate. No outward return flange on face
Specified size	600×600
Spigot diameter	198
Exposed surface	RAL 9010, pure white, gloss level 20%

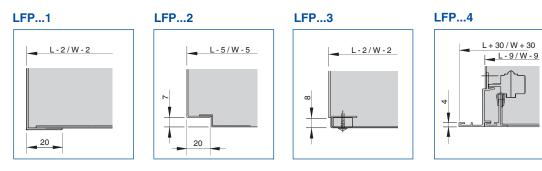
Laminar Flow Panel Dimensions

Dimensions

LFP...

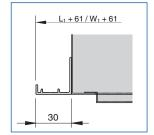


Nominal Size	600x600 [L x W]	1200x600 [L x W]			
	L ₁ xH ₁ [mm]				
Туре 1	598x598	1198x598			
Type 2	595x595	1195x595			
Туре 3	598x598	1198x598			
Туре 4	630x630	1230x630			
ØD	Ø198	Ø313			



Front border

LFP...-F (Type 1, 2 & 3 only)



This specification text describes the general properties of the product.

The Laminar Flow Panel type LFP has been designed for use within specialist applications which require a stable, low turbulence airflow. This makes the LFP ideal for clean rooms, laboratories, operating theatres, broadcasting studios and computer rooms.

Application

- The Laminar Flow Panel type LFP has been developed for specialist applications where the mixing of supply air with room air must be avoided. The diffuser provides a stable, low turbulence vertical discharge into the occupied zone.
- This makes the TROX type LFP ideal for clean rooms, laboratories, operating theatres, broadcasting studios and computer rooms.

Variants

- LFP...-F Optional 30mm wide extruded aluminium mitred boarder available on LFP types 1, 2 & 3 only. Where specified, please add 60 mm to the O/A sizes stated above.
- LFP-1 Flush fixed face plate, no outward return flange on face.
- LFP-2 Removable lay in dropped face plate, no outward return flange on face.
- LFP-3 Removable screw fix dropped face plate, no outward return flange on face.
- LFP-4 Secret fix flush face plate, double border including outward return flange. Access to secret fix fasteners via enlarged hole within face plate.

Construction

- 1 Flush fixed face plate. No outward return flange on face
- 2 Removeable lay in dropped face plate No outward return flange on face
- 3 Removeable screwfix dropped face plate No outward return flange on face
- 4 Secret fix flush face plate. Double border including outward return flange Access to secret fasteners through enlarged holes in high perforated face plate

Nominal sizes

- 600 x 600, 1200 x 600 mm

Materials and surfaces

- TROX type LFP comprises of a pre-galvanised steel facia panel, perforated to provide approximately 28% free area.
- An optional extruded aluminium profile ('F') can be specified to frame the LFP unit for integration within suspended ceiling systems.
- Integral pre-galvanised plenum box is fixed to the rear of the diffuser, installed with a top entry air connection.
- All visible surfaces finished in polyester powder coat to RAL 9010 20% gloss as standard.
 Other paint finishes are available on request.

Order options

1 Туре

LFP Laminar Flow Panel

2 Connection

- Z Supply air
- A Extract air

3 Construction

- 1 Flush fixed face plate. No outward return flange on face
- 2 Removeable lay in dropped face plate. No outward return flange on face.
- 3 Removeable screwfix dropped face plate. No outward return flange on face.
- 4 Secret fix flush face plate. Double border including outward return flange. Access to secret fasteners through enlarged holes in high perforated face plate.

4 Border

No entry: none

F Optional additional 30 mm outward return flange only on construction types 1, 2 and 3.

5 Size (L×W×Spigot diameter) 600 × 600 × 198 1200 × 600 × 298 or 313

6 Exposed surface

- P3 Powder coat to RAL 9010:20% (white)
- P6 Powder-coated RAL CLASSIC colour. Gloss level: 30%